LANTIS Oncology Management System

Upgrade to Realize the Full Power

SIEMENS
medical

Optimize Your LANTIS System

The **LANTIS®** you use every day is the most powerful Oncology Management System available.

This oncology specific information system facilitates quality patient care by providing accurate and timely communication of treatment information to all the care providers in your department.

Increase the power of your system with additional LANTIS options; each is designed to enhance your clinical workflow while improving productivity, quality of care, and patient satisfaction.

Inspiration: LANTIS provides a complete oncology medical record, fulfilling the needs of departments of all sizes. Envision a future where all patient data is a mouse click away, facilitating communication between all the care providers in your department. Upgrading your LANTIS Oncology Management System brings you closer to achieving this vision.

Innovation: Your LANTIS system was designed around a clinical workflow, providing cost effective quality care for your patients. Your investment in LANTIS is enhanced due to its innovative modular design, which enables you to increase functionality as your department grows.

Empowerment: Knowledge is power. With LANTIS, the care providers in your department have equal access to vital patient information, empowering them to make the best decisions, and thereby guaranteeing quality care for your patients.

It is easy to increase the power of your LANTIS system today, by adding features that will maximize the exchange of patient information in your department.



Department Workflow Example

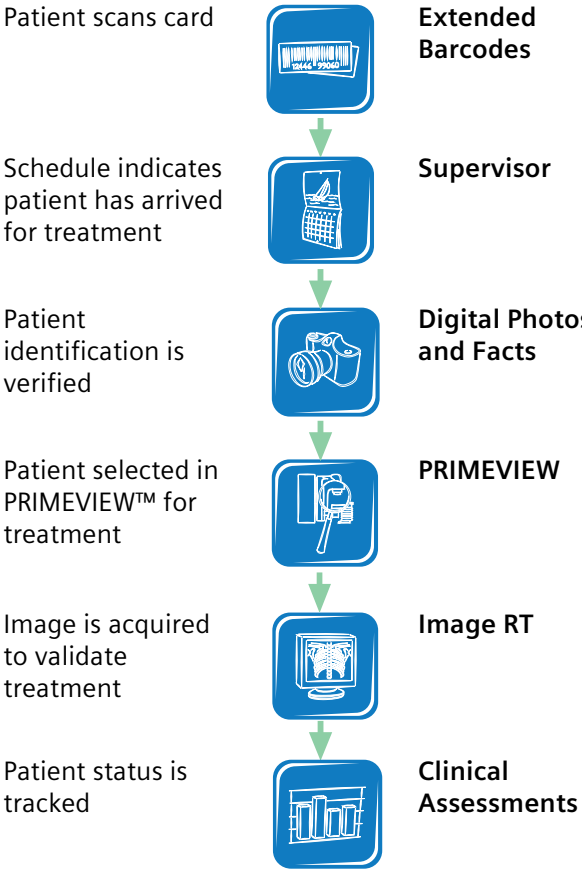

Digital Photos and Facts

The **LANTIS® Digital Photos and Facts** module offers peace of mind by displaying patient identification and treatment field photos, to help ensure accurate treatment delivery. Using a commercial digital camera, identification and clinical images are imported into LANTIS and associated with the patient for visual verification of identity and treatment information.

Supervisor

The **LANTIS® Supervisor** scheduling module allows you to take the paperwork out of schedule management, optimizing the utilization of clinic time and department resources. Supervisor provides centralized scheduling, automates schedule administration, and enables single action treatment deliveries from the schedule. Additional workflow tools available with Supervisor include co-payment management, conflict detection and resolution, and wave scheduling.

Clinical Assessments

The **LANTIS® Clinical Assessments** module offers the opportunity to create customized assessment dashboards, enabling the tracking of a patient's progress through treatment protocols. Clinical Assessments enables the customization of care based on these assessments and facilitates your practice of evidence based medicine.

Transcriber

The **LANTIS® Transcriber** module brings you one step closer to a fully electronic medical record by integrating all documentation relating to your patients' treatment delivery into the LANTIS database. With Transcriber, documents can be placed within the LANTIS application or at an off-site location and imported into LANTIS. They can then be saved, viewed and edited in LANTIS using MS-Word.

Reporter

With the **LANTIS® Reporter** module, you can customize existing reports or create new reports, best fitting the needs of your department. Reporter provides an additional 46 reports to the 90+ already available in your LANTIS system. The custom reports generated by Reporter are a useful tool for tracking trends, reporting on outcomes and monitoring protocols.

Extended Bar Codes

The **LANTIS® Extended Barcodes** module provides automation to your departmental workflow. The ability to track the movement of patients, charts and films throughout your department brings you one step closer to achieving HIPAA compliance. With Extended Barcodes, you can create barcode-labeled cards, streamlining your patient check-in process by allowing your patients to automatically queue themselves as they arrive for treatments. Printed barcodes facilitate the capture of non-scheduled procedures and activities.

Image RT

The **LANTIS® Image RT™** module makes it possible for your facility to become a filmless department. With Image RT, patient diagnostic and treatment images are maintained together with clinical data in the LANTIS database. You can review images imported via DICOM, from your simulator, treatment planning computer, virtual simulator, or electronic portal imaging device (EPID). Departmental productivity is increased with the use of Image RT staff worklists, which allows review of images from any desktop with automated side-by-side comparison of reference and treatment images.

Gateway

The **LANTIS® Network Gateway ESI** modules optimizes the flow of critical patient information and automates administrative communications by integrating LANTIS with your hospital information system (HIS). Gateway offers ease of information flow and reduces redundant data entry by connecting your LANTIS system to the HL-7 compliant HIS. *Gateway ADT Import* populates your LANTIS patient demographics from data stored in the HIS. *Gateway Charge Export* sends procedure codes captured in LANTIS to the HIS. The *Gateway Lab Import* feature imports laboratory results from the HIS.

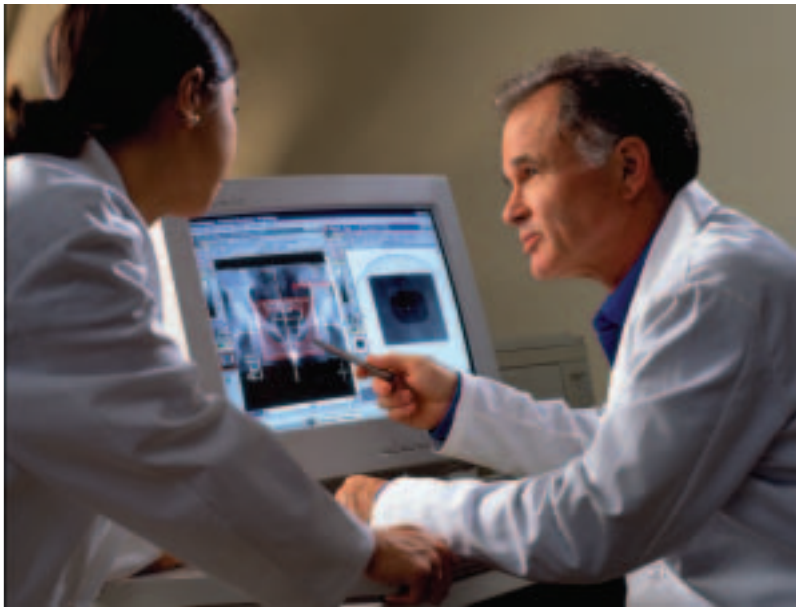

Siemens — empowering oncology departments of all sizes worldwide for over 10 years.

For further information regarding upgrading your LANTIS Oncology Management System and special promotions, please contact your local Siemens Sales Representative, visit us at *www.SiemensMedical.com/oncology*, or address your inquiry to *salespromosocsg@sms.siemens.com*.

LANTIS is a registered trademark of Siemens Medical Solutions USA, Inc. PRIMEVIEW and Image RT are trademarks of Siemens Medical Solutions USA, Inc.

Siemens **Medical Solutions** that help

Siemens AG Medical Solutions
Henkestrasse 127, D-91052 Erlangen
Germany
Tel.: ++ 49 9131 84-0
Internet: www.SiemensMedical.com

Siemens Medical Solutions USA, Inc.
Oncology Care Systems
4040 Nelson Avenue
Concord, California 94520 U.S.A.
Tel.: 800-318-5602

Order No. A91004-M2600-E764-01-4A00
Printed in U.S.A.
5M AP 6.02